Cl. I, Div. 1 & 2, Groups C, D Explosionproof Wet Locations

### Delayed action Factory sealed

## Applications:

Arktite<sup>®</sup> CPS receptacles, angle and straight types, and CPP plugs are used:

- With portable electrically operated devices such as motor generator sets, compressors, conveyors, portable tools, lighting systems and similar equipment
- In locations which are hazardous due to the presence of flammable vapors or gases
- In damp or corrosive locations
- In petroleum refineries, chemical and petrochemical plants and other process industry facilities where similar hazards exist



Figure 1



Figure 2



Figure 3

### Features:

- The delayed action feature permits the plug to be used as an emergency push-pull switch
- CPS receptacles are equipped with a rotating mechanism which prevents complete withdrawal of the CPP plug in one continuous movement; details of operation are illustrated and explained below:

Figure 1 shows a CPS angle type receptacle assembly with CPP plug fully engaged.

Figure 2 shows the plug withdrawn until it is stopped by the delayed action mechanism. In this position, the circuit has been broken and the arc has been snuffed in the contact chambers. To completely withdraw the plug as shown in Figure 3, the delayed action release lever must be rotated counterclockwise. The time required to actuate the mechanism permits dissipation of the arc-generated heat before contacts and arcing chambers are opened to the atmosphere. When inserting the plug, the reverse procedure is followed.

- CPS receptacles are factory sealed to simplify installation and wiring – external seals are not required
- Series 152 receptacles have top hinged cover design, with 45° downward angled receptacle housing, to provide superior environmental protection from accumulations of dust, snow, ice and water
- Back boxes used for angle type receptacles are standard EDS bodies; assemblies are listed with single- and twogang bodies and dead end or through feed hubs – ½" to 1" sizes
- Back boxes used for straight type receptacles are available with a variety of hub arrangements in ½" and ¾" sizes
- All receptacles and 30 ampere plugs are provided with pressure terminals for ease of field wiring; 20 ampere plugs have solder terminals and pressure terminals options

### Certifications and compliances:

#### NEC/CEC:

• Class I, Divisions 1 & 2, Groups C, D **UL standard:** 

#### • UL1203

#### CSA standard:

• C22.2 No. 30A

### Standard materials:

- Receptacle housings die cast copperfree aluminum
- EDS back boxes Feraloy iron alloy (U.S.); copper-free aluminum (Canada)
- Other back boxes Feraloy iron alloy
- Plug exteriors copper-free aluminum or Krydon fiberglass-reinforced polyester (see listings)
- Insulation (all receptacles and plugs) Krydon fiberglass-reinforced polyester
- Pressure or solder contacts brass
- Crimp/solder contacts leaded red brass

#### **Standard finishes:**

- Copper-free aluminum aluminum acrylic paint
- Feraloy electrogalvanized and aluminum lacquer
- Fiberglass-reinforced polyester natural (red, white)
- Brass natural
- Leaded red brass electro-tin-plate

### **Electrical ratings:**

- Angle type 20 and 30 amperes; 125 and 250 VAC
- Straight type 20 amperes; 125 and 250 VAC

### Grounding:

- NEC Article 501 and CEC Part 1, Section 18 requires that metal frames or exposed non-current-carrying metal parts of portable devices used in hazardous locations be grounded through an extra conductor in the portable cord
- CPS receptacles and CPP plugs are provided with an extra grounding pole
- In plugs, provision is made for attachment of the grounding wire to the grounding pole; in addition, direct connection is provided between plug and receptacle housings and the grounding pole; in the receptacle, grounding is accomplished through the conduit system

### Interchangeability of plugs with non-hazardous location receptacles:

- 30 ampere CPP plugs can also be used with standard 30 ampere Arktite AR receptacles of the same style and number of poles, thus permitting portable devices suitable for use in hazardous locations to be connected to receptacles in both hazardous and non-hazardous areas
- Note: Equipment to be used in hazardous areas must be suitable for use in the specific hazardous location.

No CSA certification on CPP516M plug.

2Р



**2P** 

Cl. I, Div. 1 & 2, Groups C, D Explosionproof Wet Locations

Delayed action Factory sealed

CPS152 – single-gang angle type



CPP plugs with mechanical cable grip and neoprene bushing



CPS152 - two-gang angle type



CPP plug with pressure contacts



CPS152R - receptacle unit only

Rating	Descript	tion	Hub size	Cat. # Single-gang receptacle assembly	Cat. # Two-gang receptacle assembly	Cable dia.	Cat. # Plug with aluminum handles	Cat. # Plug with high impact molded composition handle	Cat. # Receptacle unit only
		Dead	1/2"	CPS152 101 <b>9</b>	CPS152 102 <b>G</b>				
20A, 1 HP,	0	end	3/4"	CPS152 2010	CPS152 2020	0.010	-		
125-250 VAC, 60 Hz,	2-wire,			CPS152 301 G	CPS152 302	0.312 -	CPP516	CPP512	CPS152R
20A, 18 VDC	3-pole	Through	1/2"	CPS152 1110	CPS152 1120	0.625"	CPP516MG		
		feed	3/4"	CPS152 2110	CPS152 212 <b>G</b>	-			
			1"	CPS152 311 <b>G</b>	CPS152 312 <b>G</b>				
10A 11/ UD		Dead	1/2"	CPS532 101	CPS532 102	_			
30A, 1 <sup>1</sup> / <sub>2</sub> HP, 125-250 VAC, 60 Hz,	o .	end	3/4"	CPS532 201	CPS532 202				CPS532R
	2-wire,	0110	1″	CPS532 301	CPS532 302	0.375 -	CPP4553		
7A, 1/2 HP,	3-pole	Through	1/2"	CPS532 111	CPS532 112	0.875" 🖸			5. 500En
480VAC 🖲, 60 Hz		feed	3/4"	CPS532 211	CPS532 212	_			
		1000	1″	CPS532 311	CPS532 312			high impact molded composition s handle	
		Dead	1/2"	CPS732 101	CPS732 102				
30A, 3 HP,			3/4"	CPS732 201	CPS732 202				
125-250 VAC, 60 Hz,	3-wire,	end	1″	CPS732 301	CPS732 302	0.375 -	CPP4752		CPS732R
7A, 1 HP, 480VAC <sup>®</sup> , 60 Hz	4-pole	Through	1/2"	CPS732 111	CPS732 112	0.875" 🖸	GFF4/92		UF3/32K
		Through	3/4"	CPS732 211	CPS732 212	_			
. ,		feed	1"	CPS732 311	CPS732 312				

OCSA certified units are rated at 600 VAC at 7A. CPP516M is not CSA certified.

Back boxes are available in copper-free aluminum. To order, add suffix 'SA' to end of catalog number.

DReceptacles will take any of the plugs grouped in the bracket opposite the receptacle listings.

**Q**20A plugs are furnished with solder terminations at standard; ground contacts have pressure terminations.

GCPP516M 20A plug is furnished with pressure terminations at standard.



**2P** 

**Delayed** action Factory sealed

### **Ordering information – CPS straight type:**

2-wire, 3-pole 20A, 1 HP, 125-250 VAC, 60-400 Hz; 20A, 18 VDC

### **CPS** dead end



Hub size	Cat. # Assembly	Cat. # Body	
1/2"	CPS14 120	CPS120	
3/4"	CPS14 20	CPS20	

# **CPS** receptacle unit

With spring door

2Р



Cat. #	
CPS14R	

### **CPS through feed**



Hub size	Cat. # Assembly	Cat. # Body
1/2"	CPS14 121	CPS121
3/4"	CPS14 21	CPS21

# **CPP** plugs

With mechanical cable grip and neoprene bushing



With aluminum handle



With high impact molded composition handle

Cable dia.	Cat. # Aluminum	Cat. # Composition
0.312 - 0.625"	CPP516 CPP516M <b>G</b>	CPP512



CPS straight type shown with plug

Explosionproof

Wet Locations

**2P** 



Delayed action Factory sealed

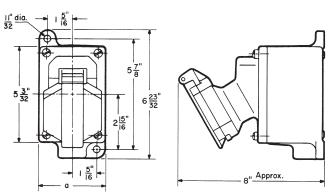
## **Options:**

- Description
   Suffix

   • Material copper-free aluminum, natural finish......SA
   Available on certain back boxes (see listings)
- - Available on 30A units only
- Combination of receptacles and EFS/EFD or EDS devices, such as pilot lights, switches, pushbutton stations, etc., can be furnished using three-, four- and five-gang bodies.... Specify

# Dimensions (in inches):

## Angle type receptacles



Series 152

5 7

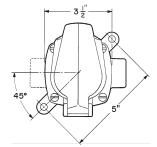
215

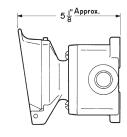
1 16

 $6\frac{23}{32}$ 

Series 532 and 732

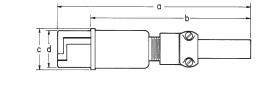






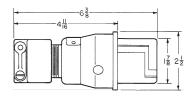
**2P** 

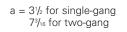
# 20A plugs



aU	b <b>O</b>	C	d
8 <sup>3</sup> /8	67/8	13/4	13/4
83/8	67/8	13/4	13/4
7 <sup>19</sup> /32	65/32	13/4	13/4
	8 <sup>3</sup> /8 8 <sup>3</sup> /8	8 <sup>3</sup> / <sub>8</sub> 6 <sup>7</sup> / <sub>8</sub> 8 <sup>3</sup> / <sub>8</sub> 6 <sup>7</sup> / <sub>8</sub>	83/9         67/8         13/4           83/9         67/8         13/4

# 30A plugs





 $5\frac{3''}{32}$ 

**0**20A plugs are furnished with solder terminations at standard; ground contacts have pressure terminations.

 $7 \frac{1''}{4} \frac{\text{Approx}}{1}$ 

• These dimensions are approximate and vary with cable size.



# Arktite circuit breaking CPR cable connector receptacles

Delayed action

# Applications:

Arktite® CPR delayed action cable connector receptacles are used in  ${\bf non-hazardous\ areas\ only}$ 

- To make up adapter sets for connecting portable devices having CPP plugs to receptacles in non-hazardous areas; this is accomplished by equipping one end of the length of cable with the CPR receptacle and the other with a plug to mate with the receptacle in the non-hazardous area
- To make up extension cords using the CPR receptacle at one end and a CPP plug at the other

### Features:

- Spring door housing with the same delayed action rotating mechanism provided in CPS receptacles
- Pressure terminals are furnished for ease of wiring
- Gland nut with mechanical cable grip and bushing for effective strain relief

## Standard materials:

- Housing copper-free aluminum
- Insulation fiberglass-reinforced polyester
- Contacts brass

### Standard finishes:

- Copper-free aluminum natural
- Fiberglass-reinforced polyester natural (red)
- Brass natural

# Ordering information – Style 2, grounded through extra pole and shell:

(For use with CPP516 and CPP512 plugs)



Besenption	nating	Cubic ulu:	out. #
2-wire, 3-pole	20A, 1 HP, 125-250 VAC, 60 Hz; 20A, 18 VDC	0.375 - 0.625″	CPR154

OCSA certified unit suitable for Class I, Groups C, D (not available in U.S.).



2Р